## SIEMENS

## Data sheet

## 3RU2146-4KB0



Overload relay 57...75 A Thermal For motor protection Size S3, Class 10 Contactor mounting Main circuit: Screw Auxiliary circuit: Screw Manual-Automatic-Reset

6/13	
product brand name	SIRIUS
product designation	thermal overload relay
product type designation	3RU2
General technical data	
size of overload relay	S3
size of contactor can be combined company-specific	S3
power loss [W] for rated value of the current at AC in hot operating state	18.9 W
• per pole	6.3 W
insulation voltage with degree of pollution 3 at AC rated value	1 000 V
surge voltage resistance rated value	8 kV
maximum permissible voltage for protective separation in networks with grounded star point	
<ul> <li>between auxiliary and auxiliary circuit</li> </ul>	440 V
<ul> <li>between auxiliary and auxiliary circuit</li> </ul>	440 V
<ul> <li>between main and auxiliary circuit</li> </ul>	440 V
<ul> <li>between main and auxiliary circuit</li> </ul>	440 V
shock resistance according to IEC 60068-2-27	8g / 11 ms
type of protection according to ATEX directive 2014/34/EU	Ex II (2) GD
certificate of suitability according to ATEX directive 2014/34/EU	DMT 98 ATEX G 001
reference code according to IEC 81346-2	F
Substance Prohibitance (Date)	03/01/2017
SVHC substance name	Blei - 7439-92-1
Ambient conditions	
installation altitude at height above sea level maximum	2 000 m
ambient temperature	
<ul> <li>during operation</li> </ul>	-40 +70 °C
<ul> <li>during storage</li> </ul>	-55 +80 °C
during transport	-55 +80 °C
temperature compensation	-40 +60 °C
relative humidity during operation	10 95 %
Main circuit	
number of poles for main current circuit	3
adjustable current response value current of the current- dependent overload release	57 75 A
operating voltage	
<ul> <li>rated value</li> </ul>	690 V
<ul> <li>at AC-3e rated value maximum</li> </ul>	1 000 V
operating frequency rated value	50 60 Hz
operational current rated value	75 A
operational current at AC-3e at 400 V rated value	75 A

operating power	
• at AC-3	
— at 400 V rated value	37 kW
— at 500 V rated value	45 kW
— at 690 V rated value	55 kW
• at AC-3e	
— at 400 V rated value	37 kW
— at 500 V rated value	45 kW
— at 690 V rated value	55 kW
Auxiliary circuit	
design of the auxiliary switch	integrated
number of NC contacts for auxiliary contacts	1
• note	for contactor disconnection
number of NO contacts for auxiliary contacts	1
• note	for message "Tripped"
number of CO contacts for auxiliary contacts	0
operational current of auxiliary contacts at AC-15	
• at 24 V	3 A
• at 110 V	3 A
• at 120 V	3 A
• at 125 V	3 A
• at 230 V	2 A
• at 400 V	1A
• at 690 V	0.75 A
operational current of auxiliary contacts at DC-13	
• at 24 V	2 A
• at 60 V	0.3 A
• at 110 V	0.22 A
• at 125 V	0.22 A
• at 220 V	0.11 A
design of the miniature circuit breaker for short-circuit protection	6A (SCC less than equal to 0.5 kA; U less than equal to 260V)
of the auxiliary switch required	
contact rating of auxiliary contacts according to UL	B600 / R300
Protective and monitoring functions	
trip class	CLASS 10
design of the overload release	thermal
UL/CSA ratings	
full-load current (FLA) for 3-phase AC motor	
• at 480 V rated value	65 A
<ul> <li>at 600 V rated value</li> </ul>	62 A
Short-circuit protection	
design of the fuse link	
<ul> <li>for short-circuit protection of the main circuit</li> </ul>	
- with type of coordination 1 required	gG: 250 A
— with type of assignment 2 required	gG: 160 A
<ul> <li>for short-circuit protection of the auxiliary switch required</li> </ul>	fuse gG: 6 A, quick: 10 A
Installation/ mounting/ dimensions	
mounting position	any
fastening method	Contactor mounting
height	105 mm
width	70 mm
depth	125 mm
Connections/ Terminals	
product component removable terminal for auxiliary and control circuit	No
type of electrical connection	
for main current circuit	screw-type terminals
<ul> <li>for auxiliary and control circuit</li> </ul>	screw-type terminals
arrangement of electrical connectors for main current circuit	Top and bottom
type of connectable conductor cross-sections	
type of connectable conductor cross-sections	

<ul> <li>for main contacts</li> </ul>					
— solid			2x (2.5 16 mm²)		
— stranded		2x (6 16 mm²), 2x (10 50 mm²), 1x (10 70 mm²)			
— solid or stran	ided		2x (2,5 50 mm²), 1x (10 70 mm²)		
- finely strande	ed with core end proce	ssing	2x (2.5 35 mm <sup>2</sup> ), 1x (2.5 50 mm <sup>2</sup> )		
<ul> <li>for AWG cables for</li> </ul>	r main contacts		2x (10 1/0), 1x (10 2/0)		
type of connectable co	nductor cross-section	ns			
<ul> <li>for auxiliary contact</li> </ul>					
— solid or stranded		2x (0.5 1.5 mm²), 2x (0.75 2.5 mm²)			
— finely stranded with core end processing		2x (0.5 1.5 mm <sup>2</sup> ), 2x (0.75 2.5 mm <sup>2</sup> )			
for AWG cables for auxiliary contacts		2x (20 16), 2x (18 14)			
tightening torque					
for main contacts for ring cable lug		4.5 6 N·m			
outer diameter of the usable ring cable lug maximum		19 mm			
tightening torque					
• • •	with screw-type termina	als	4.5 6 N·m		
	cts with screw-type terr		0.8 1.2 N·m		
design of screwdriver s		Tilliais	Hexagonal socket		
size of the screwdriver					
design of the thread of	-	A/	4 mm hexagon socket		
	the connection screv	i a	MO		
<ul> <li>for main contacts</li> </ul>	d against		M8		
of the auxiliary and	d control contacts		M3		
IEC 61508			00 -		
T1 value for proof test	interval or service life	e according to	20 a		
Electrical Safety			1500		
protection class IP on t			IP20		
touch protection on the	e front according to le	EC 60529	finger-safe, for vertical contac	t from the front	
Display					
display version for switch	ning status		Slide switch		
Approvals Certificates		_			
Approvals Certificates General Product Appro	oval				
General Product Appro	oval		Orafirmation		
General Product Appro		Ĩ	Confirmation	<b>()</b>	rnr
General Product Appro	CE	۲	Confirmation	(III)	FAC
	oval CE EG-Konf.	<b>3</b>	Confirmation	(J) u	EAC
General Product Appro	CE		Confirmation	(UL) UL	EAC
General Product Appro	CE EG-Konf.				EAC
General Product Appro	CE EG-Konf.	CCC Test Certificat	les	UL UL	EAC
General Product Appro	CE EG-Konf.	Type Test Cer	ttific- Special Test Certific-	UL UL Marine / Shipping	EAC
General Product Appro	CE EG-Konf.		res rtific- <u>Special Test Certific-</u>	UL UL Marine / Shipping	EAC
General Product Appro	CCE EG-Konf.	Type Test Cer	ttific- Special Test Certific-	UL UL Marine / Shipping	<b>EHC</b>
General Product Appro	CE EG-Konf.	Type Test Cer	ttific- Special Test Certific-	UL UL Marine / Shipping	
General Product Appro	CCE EG-Konf.	Type Test Cer	ttific- Special Test Certific-	Warine / Shipping	ERC UREAU VERITAS
General Product Appro	CCE EG-Konf.	Type Test Cer	ttific- Special Test Certific-	Warine / Shipping	
General Product Appro	CCE EG-Konf.	Type Test Cer	ttific- Special Test Certific-	Warine / Shipping	<b>CHARTER</b>
General Product Appro	CCE EG-Konf.	Type Test Cer	ttific- Special Test Certific-	Marine / Shipping	
General Product Appro	CCE EG-Konf.	Type Test Cer	ttific- Special Test Certific-	Marine / Shipping	other
General Product Appro UK For use in hazardous I Ex ATEX Marine / Shipping	Cocations ECEX IECEX	Type Test Cer	ttific- Special Test Certific-	Marine / Shipping	other
General Product Appro	CCE EG-Konf.	Type Test Cer	ttific- Special Test Certific-	Marine / Shipping	other
General Product Appro UK For use in hazardous I Ex ATEX Marine / Shipping	Cocations ECEX IECEX	Type Test Cer	ttific- Special Test Certific-	Marine / Shipping	other
General Product Appro	Cocations ECEX IECEX	Type Test Cer	ttific- Special Test Certific-	Marine / Shipping	other
General Product Appro UK For use in hazardous I Ex ATEX Marine / Shipping	Cocations ECEX IECEX	Type Test Cer	ttific- Special Test Certific-	Marine / Shipping	other
General Product Appro UK For use in hazardous la Example Marine / Shipping	Cocations ECEX IECEX	Type Test Cer	ttific- Special Test Certific-	Marine / Shipping	other
General Product Appro	Cocations ECEX IECEX	Type Test Cer	ttific- Special Test Certific-	Marine / Shipping	other
General Product Appro UK For use in hazardous I Example ATEX Marine / Shipping Railway Special Test Certific-	Cocations ECEX IECEX	Type Test Cer	ttific- Special Test Certific-	Marine / Shipping	other
General Product Appro UK For use in hazardous I Example ATEX Marine / Shipping Railway Special Test Certific-	Cocations ECEX IECEX	Type Test Cer	ttific- Special Test Certific-	Marine / Shipping	other
General Product Appro UK For use in hazardous I Example ATEX Marine / Shipping Railway Special Test Certific-	Cocations ECEX IECEX	Type Test Cer	ttific- Special Test Certific-	Marine / Shipping	other
General Product Appro	Cocations ECEX IECEX	Type Test Cer	ttific- Special Test Certific-	Marine / Shipping	other
General Product Appro UK For use in hazardous I Example ATEX Marine / Shipping Railway Special Test Certific-	Cocations ECEX IECEX	Type Test Cer	ttific- Special Test Certific-	Marine / Shipping         Output         Output	other

Siemens has decided to exit the Russian market (see here).

https://press.siemens.com/global/en/pressrelease/siemens-wind-down-russian-business

Siemens is working on the renewal of the current EAC certificates.

Please contact your local Siemens office on the status of validity of the EAC certification if you intend to import or offer to supply these products to an EAC relevant market (other than the sanctioned EAEU member states Russia or Belarus).

Information on the packaging

https://support.industry.siemens.com/cs/ww/en/view/109813875

Information- and Downloadcenter (Catalogs, Brochures,...)

https://www.siemens.com/ic10 Industry Mall (Online ordering system)

https://mall.industry.siemens.com/mall/en/en/Catalog/product?mlfb=3RU2146-4KB0

Cax online generator

http://support.automation.siemens.com/WW/CAXorder/default.aspx?lang=en&mlfb=3RU2146-4KB0

Service&Support (Manuals, Certificates, Characteristics, FAQs,...)

https://support.industry.siemens.com/cs/ww/en/ps/3RU2146-4KB0

Image database (product images, 2D dimension drawings, 3D models, device circuit diagrams, EPLAN macros, ...)

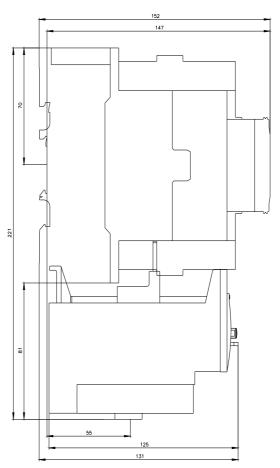
http://www.automation.siemens.com/bilddb/cax\_de.aspx?mlfb=3RU2146-4KB0&lang=en

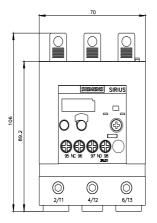
Characteristic: Tripping characteristics, I<sup>2</sup>t, Let-through current

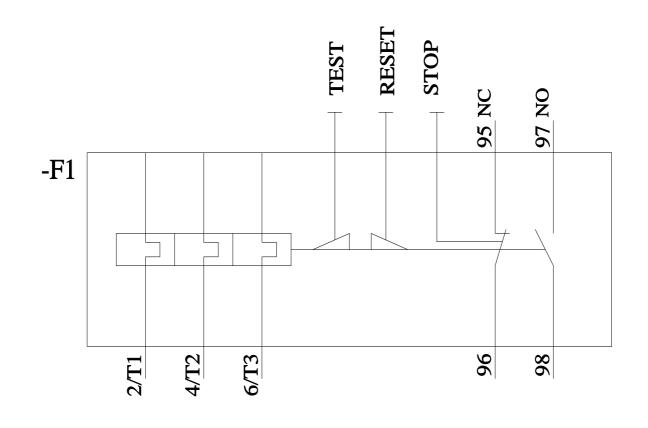
https://support.industry.siemens.com/cs/ww/en/ps/3RU2146-4KB0/char

Further characteristics (e.g. electrical endurance, switching frequency)

http://www.automation.siemens.com/bilddb/index.aspx?view=Search&mlfb=3RU2146-4KB0&objecttype=14&gridview=view1







last modified:

9/5/2023 🖸